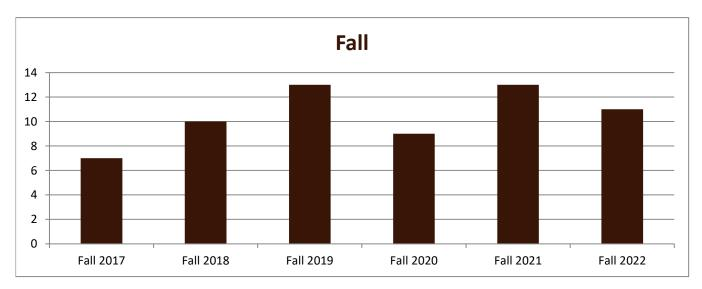
# SMSU Teacher of English as a 2nd Language Program Data Enrolled Minors

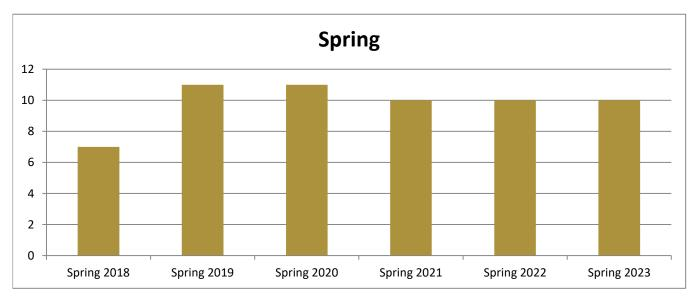
## Academic Years 2017-18 to 2022-23

Using Fall Semester Data (Fall 2017 to Fall 2022) for Term Specific measures



Enrolled by AY & Term						
	2018	2019	2020	2021	2022	2023
Fall	7	10	13	9	13	11
Spring	7	11	11	10	10	10
Summer	1	5	8	4	5	7
Grand Total	15	26	32	23	28	28





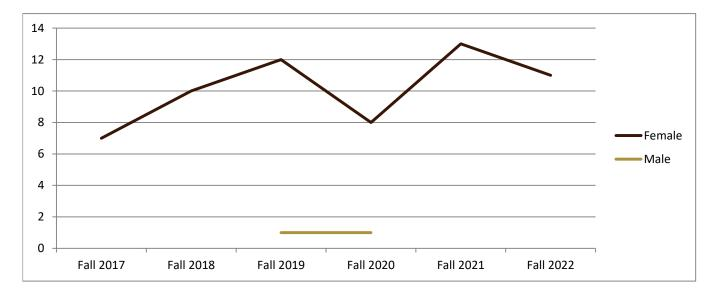
# SMSU Teacher of English as a 2nd Language Program Data Enrolled Minors

## Academic Years 2017-18 to 2022-23

Using Fall Semester Data (Fall 2017 to Fall 2022) for Term Specific measures



By Gender						
	Fall 2017	Fall 2018	Fall 2019	Fall 2020	Fall 2021	Fall 2022
Female	7	10	12	8	13	11
Male			1	1		
Grand Total	7	10	13	9	13	11



# SMSU Teacher of English as a 2nd Language Program Data Enrolled Minors

## Academic Years 2017-18 to 2022-23

Using Fall Semester Data (Fall 2017 to Fall 2022) for Term Specific measures



By Class Level						
	Fall 2017	Fall 2018	Fall 2019	Fall 2020	Fall 2021	Fall 2022
1 - Freshmen	1		2			2
2 - Sophomore	2	3	1	2		
3 - Junior		5	2		4	1
4 - Senior	4	2	8	7	9	7
5 - Previous Degree						1
<b>Grand Total</b>	7	10	13	9	13	11

